



# Bury and Rochdale Care Organisation: Improvement Journey

From REQUIRES IMPROVEMENT to GOOD for Fairfield General Hospital & maintained GOOD Rochdale Infirmary







Together we will be one of the largest NHS organisations in the country.



17,000+
Staff members



£1.8bn



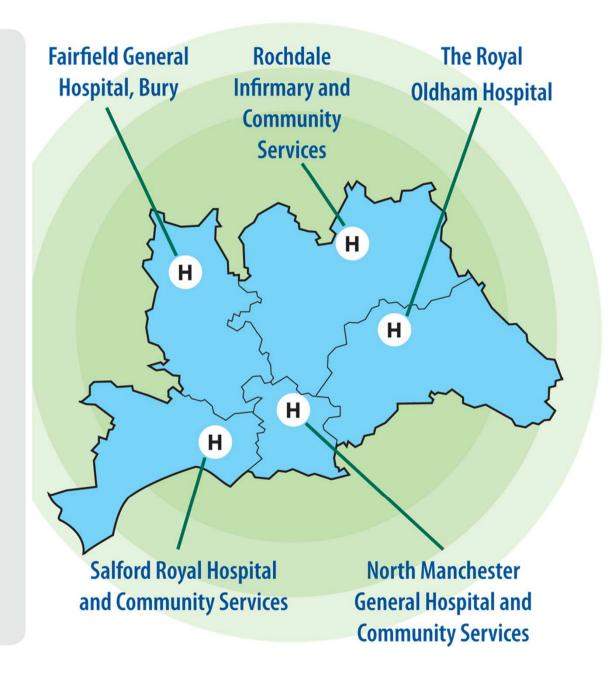
2,000+

Beds across the four Care Organisations

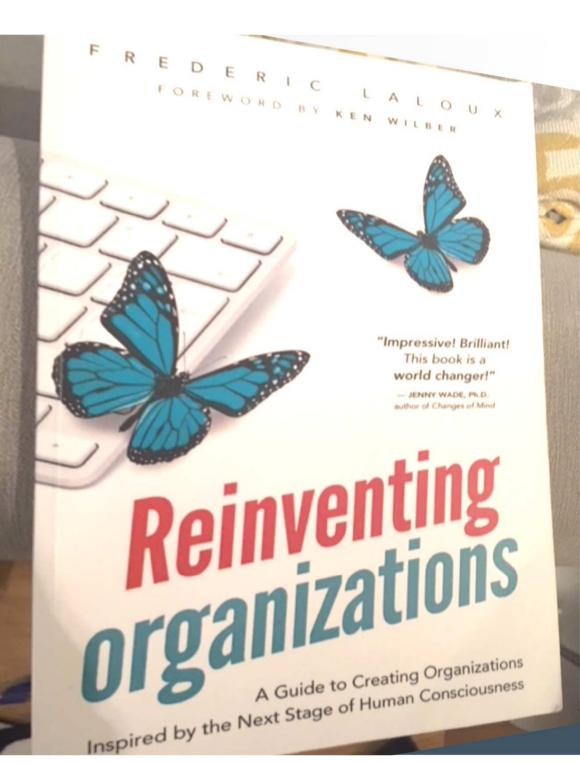


1 million+

Population served by Group



Saving lives Improving





ern Care Alliance NHS Group





# Hope is not a plan Some is not a number Soon is not a timeframe





#### **Tasks**

Most leaders charged with accomplishing 'something'. 'Selection' of tasks was critical

- 1. Improvement plan (1 meeting)
  - 2. ED
  - 3. Mortality
- 4. Underpinned by new Governance structure (& NAAS) & NEW behaviours





# Fragile Services; Investing in people

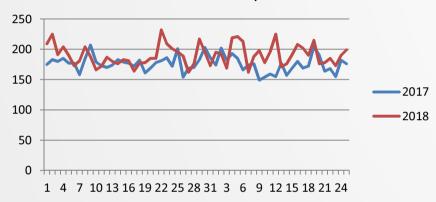
- £1.9M investment 14 HCAs and 30 HCAs Medical wards and 20 wte staff A&E
- Dedicated Quality Improvement Team
- Increased Nursing leadership to wards
- Increased Senior Nurses (Associate Directors of Nursing)
- Accountability at the 'top'





#### **FGH Attendances**

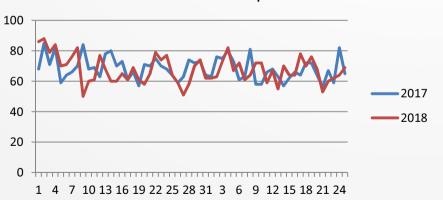
1st Jan - 25th Feb 18 compared to 2017



A&E Attendances have risen by 8.1% during January 18 and February 18 to date, this equates to an additional 799 patients.

#### **FGH Ambulance Arrivals**

1st Jan - 25th Feb 18 compared to 2017

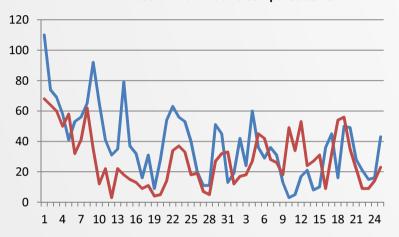






#### **FGH 4 Hour Breaches**

1st Jan - 25th Feb 18 compared to 2017



Breaches in the period have significantly reduced from 2112 down to 1577, a reduction of 535.

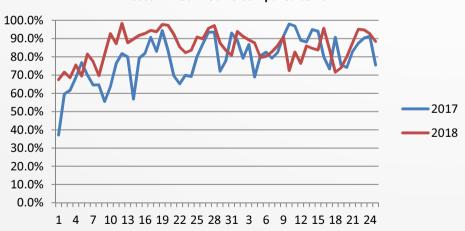
Performance has consistently improved in the comparison period, equating to a performance increase of around 7%

#### **FGH 4 Hour Performance**

2017

2018

1st Jan - 25th Feb 18 compared to 2017

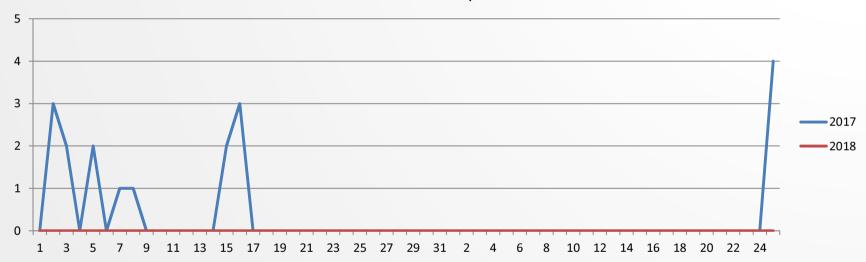






#### **FGH 12 Hour Trolley Waits**

1st Jan - 25th Feb 18 compared to 2017



There have been zero 12 hour trolley waits in the comparison period, a reduction of 56 patients.





#### A&E from RI to GOOD

- Perfect Fortnight complete and outputs reviewed
- Bury System Leaders Forum established weekly
- 7 day working and speciality In reach for Frail Elderly patients
- Continued zero 12 hour trolley waits
- Director led daily oversight of performance and required actions
- Original Trajectory to remain with inclusion of WiC activity

della college della college





#### Greater Manchester UM Gold Summary Tables: Type 1

	Financial Year to Date - 2018/19	Guarter to Date - Q1 2018/19	Month to Date - Jun-18	Daily 4hr Performance - 10/06/2018	Performance Direction Compared with Previous Day and Target	Performance Direction Based on Site Daily Average Only	A&E (Type 1) Attendances	% A&E Attendances Admitted	% Medical Outliers	NWAS Total Turnaround Time	NWAS Ambulance Attendances	
Bolton	81.04%	81.04%	83.07%	80.06%	<b>^</b>	•	326	24.54%	0.34%	31.35	90	
Bury	95.27%	95.27%	96.97%	97.74%	•	<b>^</b>	221	21.27%	5.45%	26.04	71	
Central Manchester (MRI)	74.41%	74.41%	73.36%	79.86%	<b>^</b>	•	278	25.90%		29.43	101	
Central Manchester (Children's)	93.40%	93.40%	94.92%	90.65%	•	•	139	30.94%				
North Manchester	80.80%	80.80%	82.88%	90.22%	•	<b>^</b>	276	26.09%	1.40%	24.04	87	
Oldham	80.47%	80.47%	79.40%	90.00%	<b>^</b>	<b>^</b>	270	29.63%	3.29%	30.51	77	
Salford	86.47%	86.47%	91.40%	86.79%	•	<b>^</b>	265	27.55%	0.00%	31.71	80	
South Manchester	81.31%	81.31%	80.76%	95.22%	<b>^</b>	<b>^</b>	272	26.47%		33.57	81	
Stockport	81.97%	81.97%	77.65%	60.00%	•	•	245	37.55%	2.33%	36.93	76	
Tameside	87.13%	87.13%	91.14%	98.10%	<b>^</b>	<b>^</b>	210	26.67%	1.58%	30.25	85	
Wigan	84.83%	84.83%	95.90%	96.11%	<b>V</b>	<b>^</b>	257	35.02%	3.62%	31.02	81	
A&E Type 1 performance based on SitRep reporting dates											Ambulance data for MRI and Children's reported against MRI as not split by site by NWAS	
Target	95.00%	95.00%	95.00%	95.00%			Site Upper Control Limit	Site Upper Control Limit	2.00%	30.00	Site Upper Control Limit	





#### Fragile Services – Medicine

From Requires Improvement to OUTSTANDING

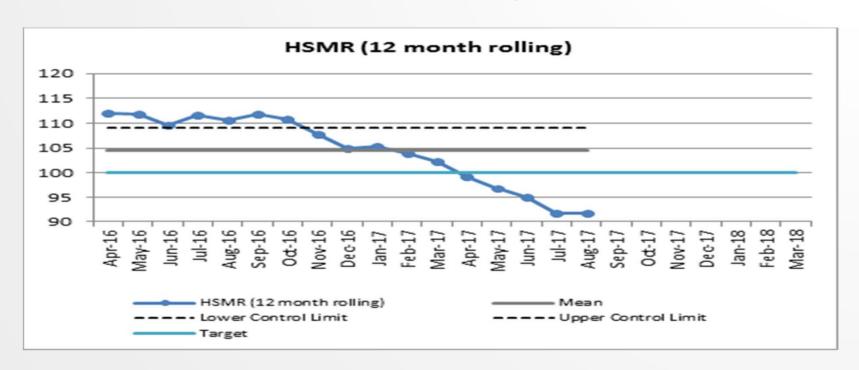


- 47% GREEN NAAS by February 2018
- Serious falls on track to exceed reduction target of 20%
- Stage 2 Pressure Ulcers (30% reduction) Stage 3/4 pressure ulcers
   on track to achieve ZERO
- EMPOWERMENT & ACCOUNTABILITY





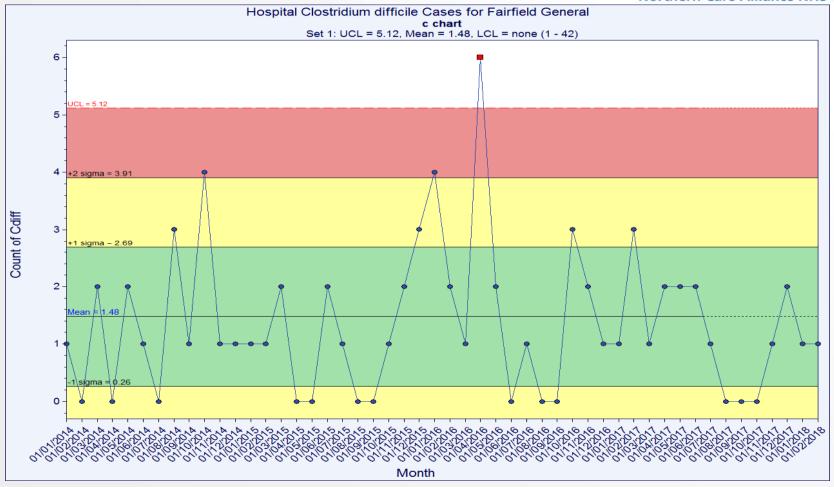
# Harm Free Care Improvements







Northern Care Alliance NHS Group



Data shows 'special cause' in April 2016 with an astronomical data point. The other data points are within statistical control. There are an average of 1.48 cases per month





#### Risk & Governance

- Reporting of No Harm incidents is at 87% which demonstrates a good culture of reporting patient safety incidents
- Serious incidents managed in timeframe has improved and is now statistically significant. All SI's are now being investigated within 45 working days
- As of 19th February 2018 no overdue complaint responses and clear process to monitor continued compliance
- There has been over 390 days since the Bury and Rochdale Care Organisation has had a Never Event

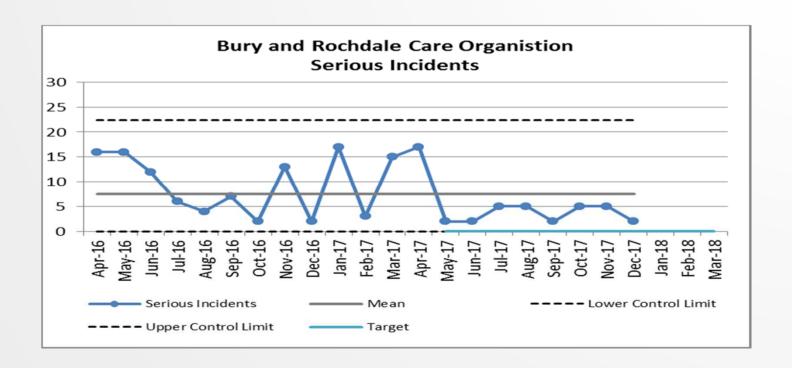


## Risk & Governance



**Northern Care Alliance NHS Group** 

**Bury and Rochdale SI Numbers** 

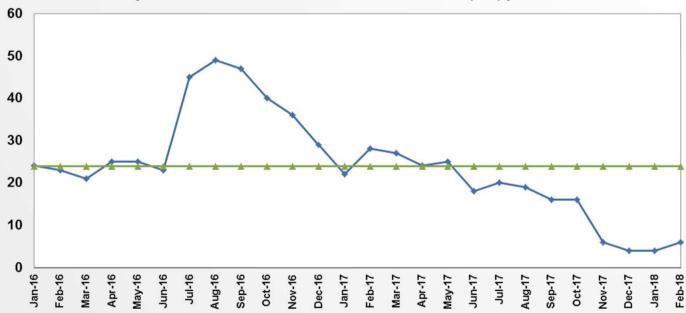






### Reduction overdue SIs

Bury and Rochdale - Overdue Serious Incidents (SIs) per month

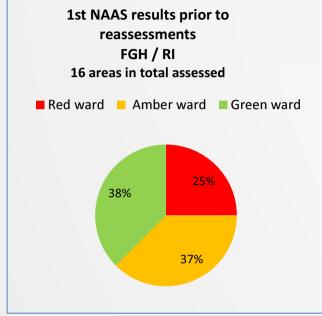


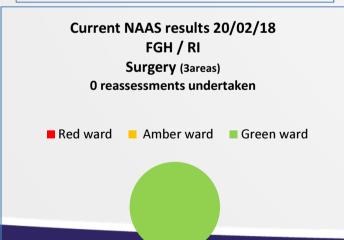


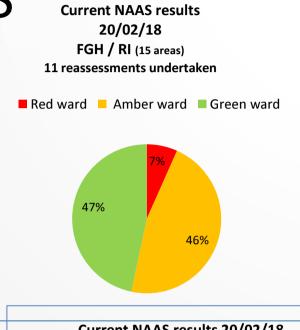


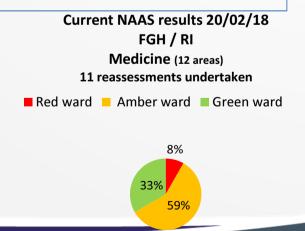
NAAS

Northern Care Alliance NHS Group













#### **Focus**

- Reliable processes
- NAAS 100%
- Unplanned care
- endpjparalysis
- LCO developments





# **Questions?**